

GB2 Glass Bead Kit

The GB2 glass bead kit is used as a 1/4" shim for flush doors with light kit moldings. The GB2 is for use with the Advantex 40 Series Narrow Stile Rim Exit Device and 60 Series Narrow Stile Concealed Vertical Rod Exit Device.

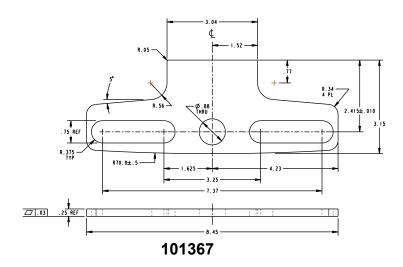
Glass Bead Kit For EC1 Endcap

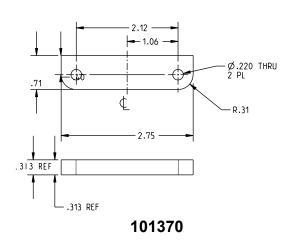
Included in this kit:

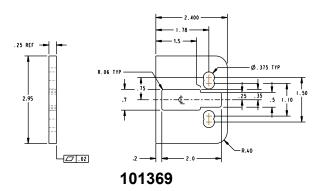
1x- 101367

1x-101369

1x- 101370









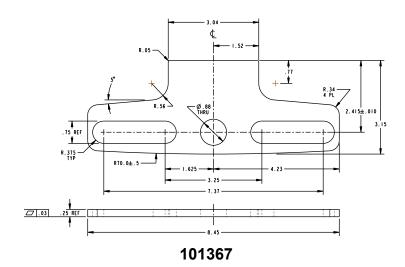
Glass Bead Kit For EC2 Endcap

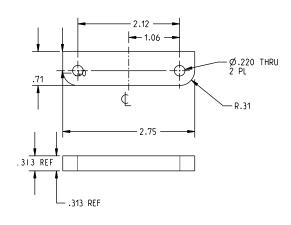
Included in this kit:

1x- 101367

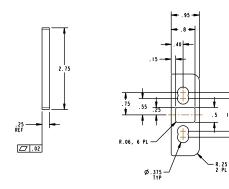
1x- 101370

1x- 104688





101370



104688



Detex Corporation 302 Detex Drive New Braunfels, Texas 78130-3045 USA PH. (830) 629-2900 (800) 729-3839 FAX (800) 653-3839 http://www.detex.com **USA Sales:** marketing@detex.com International Sales:

export@detex.com