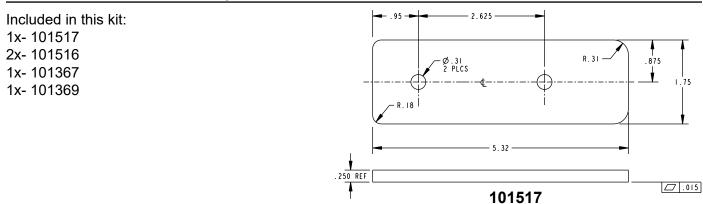
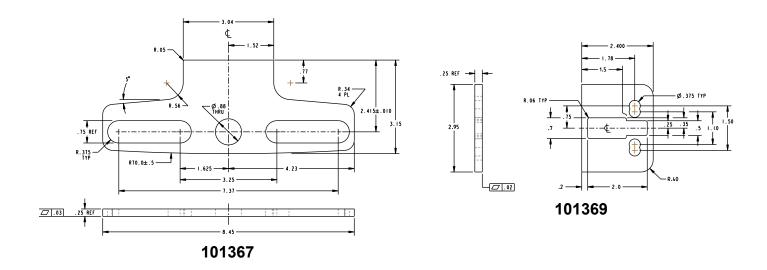


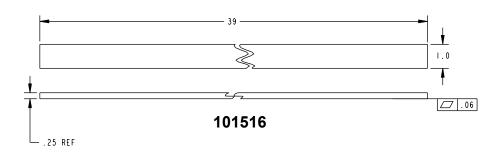
GB10 Glass Bead Kits

The GB10 glass bead kit is used as a 1/4" shim for flush doors with light kit moldings. The GB10 is for use with the Advantex 51 Series Top Rod Only Narrow Stile Surface Vertical Rod Exit Device at an 8-foot height.

Glass Bead Kit For EC1 Endcap

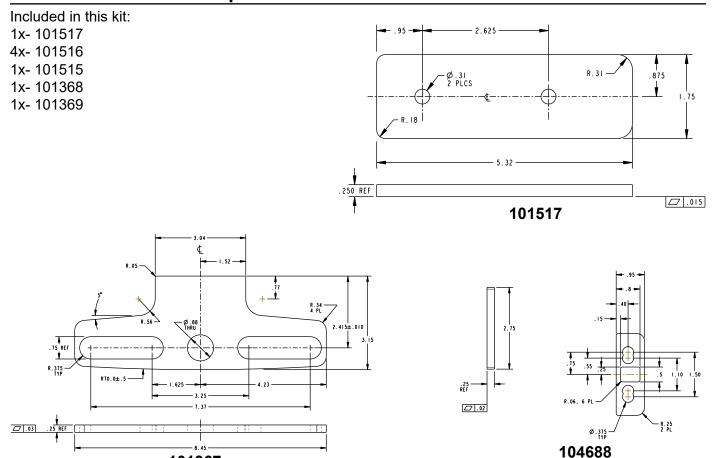


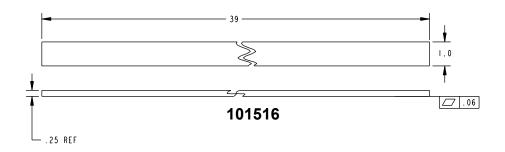






Glass Bead Kit For EC2 Endcap





101367



Detex Corporation 302 Detex Drive New Braunfels, Texas 78130-3045 USA PH. (830) 629-2900 (800) 729-3839 FAX (800) 653-3839 http://www.detex.com **USA Sales:** marketing@detex.com International Sales: export@detex.com